# 30.5 mm Heavy-Duty Watertight/Oiltight—10250T

#### **Contents**

Description	Page
30.5 mm Heavy-Duty Watertight/Oiltight—10250T	
Product Overview	V7-T1-206
Product Identification	V7-T1-206
Catalog Number Selection	V7-T1-207
Product Selection	
Point-of-Purchase Packaging	V7-T1-209
Non-Illuminated Momentary	
Pushbutton Units	V7-T1-210
Pushbuttons	V7-T1-211
Illuminated Momentary Pushbutton Units .	V7-T1-214
Indicating Light Units	V7-T1-215
Illuminated Pushbuttons and	\/T <b>T</b> 4 044
Indicating Lights	V7-T1-216
Push-Pull Emergency Stop	V7-T1-218
Illuminated Push-Pull Units	V7-T1-221
Potentiometers	V7-T1-224
Push-Pull Operators	V7-T1-225
Selector Switch Units	V7-T1-229
Selector Switch Selection	V7-T1-230
Selector Switch Operators	V7-T1-233
Illuminated Selector Switch Operators	V7-T1-236
Joystick Units	V7-T1-237
Joysticks	V7-T1-238
Roto-Push Units	V7-T1-241
Roto-Push Operators	V7-T1-242
Accessories	V7-T1-247
Options	V7-T1-252
Replacement Parts	V7-T1-261
Technical Data and Specifications	V7-T1-263
Dimensions	V7-T1-266

# **Product Description**

The 30.5 mm pushbutton line features a zinc die cast construction with chromeplated housing and mounting nut. The same durable construction is also available with the corrosive resistant E34 line of pushbuttons. See E34 section on **Pages** V7-T1-276 to V7-T1-317.

# **Features**

- Heavy-duty zinc die cast construction
- Enclosed silver contacts with reliability nibs
- Diaphragm seals with drainage holes
- · Grounding nibs on the operator casing

# **Benefits**

- Reliability nibs improve contact reliability even under dry circuit and fine dust conditions
- Drainage holes prevent buildup of liquid inside the operator which can prevent operation in freezing environments
- · Grounding nibs bit through paint and other coatings to provide secure ground

# **Application Description**

# **Contact Operation**

Drawings

Slow make and break. All normally closed contacts have positive opening operation, i.e., normally closed contacts are forced open in the event of contact weld or spring breakage.

# Standards and Certifications

- CE EN 60947-5-1 and 60947-5-5
- UL 508-File No. 131568
- CSA C22.2 No. 14-File No. LR68551









# **Ingress Protection**

When mounted in similarly rated enclosure-

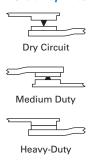
- Standard indicating lights
  - UL (NEMA) Type 1, 2, 3, 3R, 3S, 4, 4X, 12, 13
  - IEC IP65
- Most other operators
  - UL (NEMA) Type 1, 2, 3, 3R, 4, 4X, 12, 13
  - IEC IP65

#### **Product Overview**

### **Reliability Nibs**

Eaton's contact blocks feature enclosed silver contacts with pointed "reliability nibs" for reliable performance from logic level up to 600V. To ensure reliable switching, nibs bite through oxide which can form on silver contacts, eliminating the need for expensive logic level blocks for most applications.

# **Reliability Nibs**



Reliability nibs improve performance in dry circuit, corrosive, fine dust and other contaminated atmospheres. Under normal environmental conditions, the minimum operational voltage is 5V and the minimum operational current is 1 mA, AC/DC. For operation under a wider range of environmental conditions, logic level contact blocks with inert palladium tipped contacts are recommended.

### **Grounding Nibs**

10250T line operators have "grounding nibs"—four metal points on the operator casting designed to bite through most paints and other coatings on metal panels to enhance the ground connection when the operator is securely tightened.

#### **Grounding Nibs**

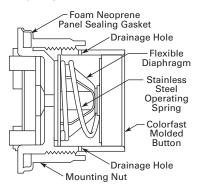


# Diaphragm Seal with Drainage Holes

# Liquid Drainage


Eaton's pushbutton operators offer front of panel drainage via holes in the operator bushing. Hidden from view by the mounting nut, these holes prevent buildup of liquid inside the operator, which can prevent operation in freezing environments. The holes also provide a route for escaping liquid in high pressure washdowns, effectively relieving pressure from the internal diaphragm seal, ensuring reliable sealing in applications even beyond NEMA 4.

# **Diaphragm Seal**



### **Product Identification**

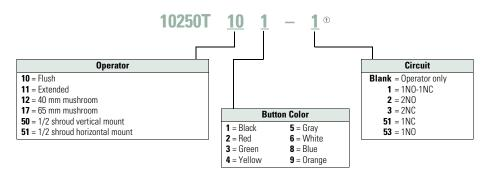
# 30.5 mm Heavy-Duty Watertight/Oiltight - 10250T Series



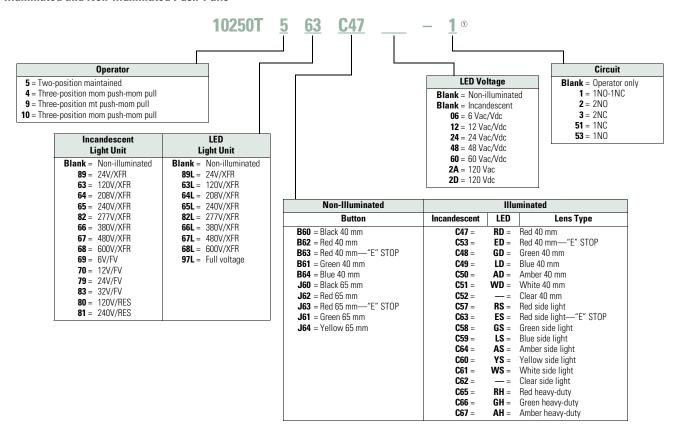
# **Catalog Number Selection**

Catalog Number Selection is for illustrative purposes only and not to be used to create new catalog numbers.

#### **Non-Illuminated Pushbuttons**



# **Illuminated and Non-Illuminated Push-Pulls**



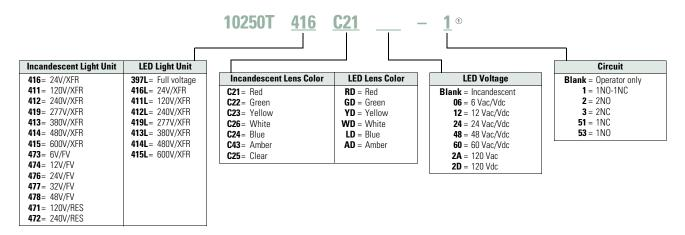
#### Note

① Add **X** at end of catalog number to receive parts assembled from factory.

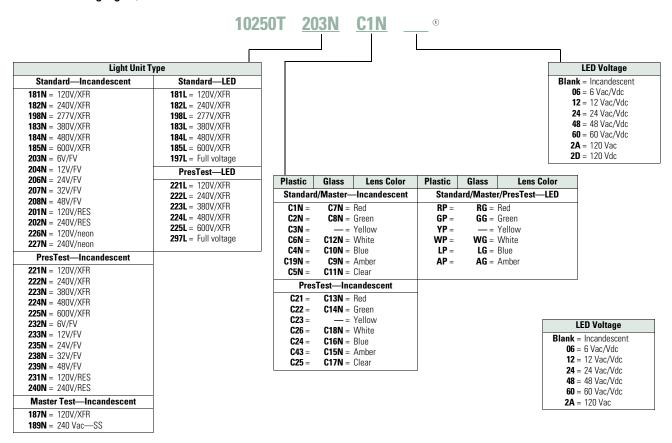
1

Catalog Number Selection is for illustrative purposes only and not to be used to create new catalog numbers.

#### **Illuminated Pushbuttons**



# Standard Indicating Lights, PresTest and Master Test



#### Note

① Add X at end of catalog number to receive parts assembled from factory.